
Ecophon Sombra™ A

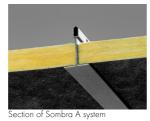
Ecophon Sombra™ A has an exposed grid system. For applications requiring a black ceiling with low light reflection and good sound absorbing properties. Suitable for social venues such as bars and night clubs.





SYSTEM RANGE

0 24	Size, mm	600x600	1200x600
	Connect T24	•	•
	Thickness (THK)	15	15
	Inst. Diagr.	M74	M74









Sombra A tile

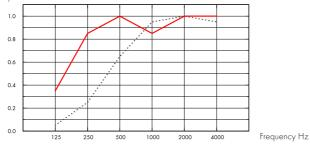
Acoustic



Sound Absorption:

Test results according to EN ISO 354. Classification according to EN ISO 11654, and the single value rating for Noise Reduction Coefficient, NRC, according to ASTM C 423.

 $lpha_{_{D'}}$ Practical sound absorption coefficient



···· Sombra A 15 mm, 50 mm o.d.s.

- Sombra A/E 15 mm, 200 mm o.d.s.
- o.d.s = overall depth of system

THK mm	o.d.s. mm	$lpha_{ m p}$, Practical sound absorption coefficient					α_{w}	Sound absorption class	
		125 Hz	250 Hz	500 Hz	1000 Hz	2000 Hz	4000 Hz	a.w	Jound absorption class
15	50	0.05	0.25	0.65	0.95	1.00	0.95	0.55	D
15	200	0.35	0.85	1.00	0.85	1.00	1.00	0.95	А

THK mm	o.d.s. mm	NRC
15	50	0.75
15	200	0.90



Indoor Air Quality

Certificate / Label			
Eurofins Indoor Air Comfort®	IAC Gold		
French VOC	A+		



Carbon footprint

Ĵ,	kg CO₂ equiv∕m²		Life-cycle stages A1 to C4 from EPD, in conformity with ISC 14025 / EN 15804	
	Sombra A	2,14		



Circularity

Minimum post-consumer recycled content	55%
Recyclability	Fully recyclable



Fire safety

Country	Fire standard	Class	The glass wool core of the tiles is tested and classified as non-combustible according to EN ISO 1182.
Europe	EN 13501-1	A2-s1,d0	non composible decoraring to ETV100 TT102.



Humidity Resistance

Class C, relative humidity 95% and 30°C, according to EN 13964:2014



Visual appearance

Black 997, nearest NCS colour sample S 9000-N, 3-4% light reflectance.



Cleanability

Weekly dusting and vacuum cleaning.



Accessibility

The tiles are easily demountable. Minimum demounting depth according to installation diagrams.



Installation

Installed according to installation diagrams, installation guides and drawing aid. (The tiles have to be installed according to the arrows on the back of the tile.)



System weight

	kg/m²	Weight information is indicative and subject to variation.
Sombra A	1,1	
Sombra A + Connect grid system	2,1	



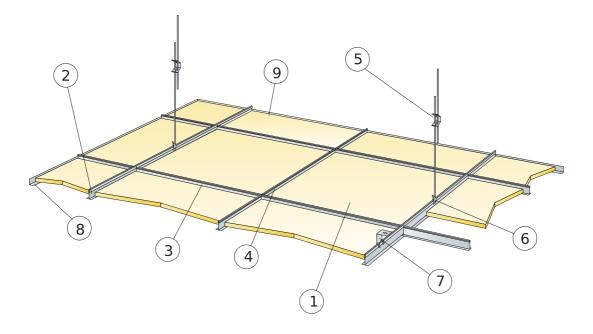
Mechanical properties

See table about Max live load and Min load bearing capacity and Functional demands, Mechanical properties at www.ecophon.com.



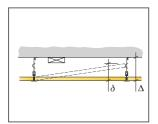
CE

Ecophon ceiling systems are CE marked according to the European harmonized standard EN13964:2014. CE marked construction products are covered by a Declaration of Performance (DOP) which enables customers and users to easily compare performance of products available on the European market.

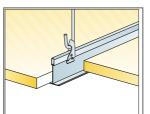


© Ecophon Group

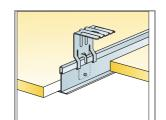
QUANTITY SPECIFICATION (EXCL. WASTAGE)		•
	Size, mm	
	600x600	1200×600
1 Sambra A	2,8/m²	1,4/m²
2 Connect T24 Main runner black, installed at 1200 mm centres (max. distance from wall 600 mm, can be extended up to 1200 mm if no live load between Main run and wall).	ner 0,9m/m²	0,9m/m²
3 Connect T24 Cross tee black, L=1200 mm, installed at 600 mm centres	1,7m/m²	1,7m/m²
1 Connect T24 Cross tee black, L=600 mm	0,9m/m²	
5 Connect Adjustable Hanger, installed at 1200 mm centres (max. distance from wall 600 mm)	0,7/m²	0,7/m²
5 Connect Hanger Clip (not to be used in swimming hall environments)	0,7/m²	0,7/m²
7 For direct installation: Connect Direct Bracket, installed at 1200 mm centres	0,7/m²	0,7/m²
3 Connect Angle trim black, (fixed at 300 mm centres)	as required	as required
Δ Min. overall depth of system, with adjustable hanger: 100 mm, with direct bracket: 50 mm	-	-
δ Min. demounting depth: 120 mm	-	-



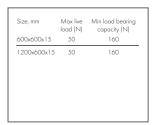
See Quantity Specification



Suspension with adjustable hanger and clip



Fixing with direct bracket



Live load/load bearing capacity